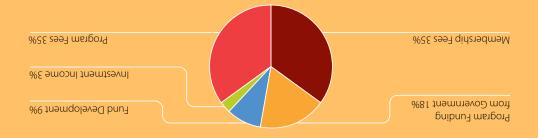
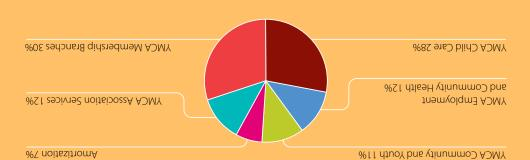
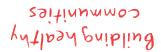
The YMCA's ability to address the important issues facing children, youth and families is made possible through our work with donors, volunteers, community partners and government. In 2015, the YMCA served 120,000 people at 185 locations throughout the Greater Vancouver Region. In

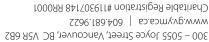
keeping with our commitment to inclusiveness, the Y provided more than 12,500 people with financial assistance valued at \$2.15 million.



ort to the Community







YMCA of Greater Vancouver



Summary of VMCA		
Summary of YMCA		
Financial Statements		
Years Ended December 31, 2015 and 2014		
Tedis Ended December 31, 2013 and 2014		
	2015	2014
	('000)	('000)
	\$	\$
STATEMENT OF FINANCIAL POSITION		
Current assets	4,839	4,48
YMCA facilities under development	-	76
Investments	18,182	15,82
Property and equipment	8,007	56,73
Total assets	31,028	77,80
Current liabilities	5,510	7,97
Deferred capital contributions	5,908	19,88
Long-term debt	618	5:
Net assets	18,992	49,44
Total liabilities and net assets	31,028	77,80
STATEMENT OF OPERATIONS		
Revenue		
Membership fees	15,471	14,89
Program fees	15,597	14,46
Government sources	7,633	7,40
Donations	3,535	2,87
United Way	578	52
Investment income	1,592	82
_	44,406	40,98
Expenses Coloring and honofits	25.027	27.44
Salaries and benefits	25,023 6,461	23,46
Occupancy Amortization	3,140	5,16 4,38
Other	4,645	4,30
Supplies and office services	3,675	3,31
Interest & investment losses	75	12
	43,019	41,17
Excess (deficiency) of revenue over	1,387	(19
expenses for the year	,	,
Deed of gift to the YMCA of Greater Vancouver Properties Foundation*	(31,836)	
Deficiency of revenue over	(30,449)	(19
expenses for the year		

^{*} Reflects a one-time transfer of property with a net book value of \$32 million from the YMCA of Greater Vancouver to the YMCA of Greater Vancouver Properties Foundation.